






E212/2 Latham Terrace Newington NSW

3  2  2 

Poised to capture idyllic East facing views and morning light, this resort style lift access apartment with a total area of 175sqm, resides in the highly sought-after Eko development. It's a leisurely stroll to Newington Marketplace, transport and the surrounding parklands.

The building offers residents first-class facilities including a glass walled gym overlooking the infinity pool and spa, multi-function director's suite, piano room, BBQ and entertaining areas and landscaped surrounds.

- Expansive High Ceilings creating a sense of openness and luxury
- Stainless Steel Appliances for modern convenience and style

Type : Apartment
Price : For Sale | NVRE
Building Size : 175 sqm
View : <https://www.nvre.com.au/8166922>



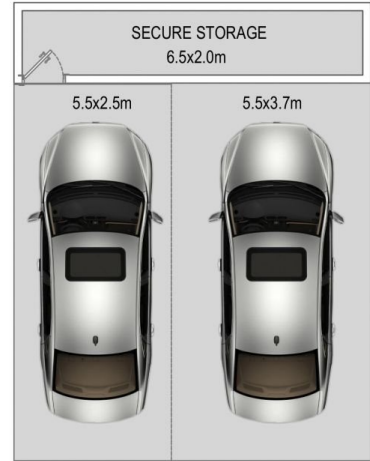
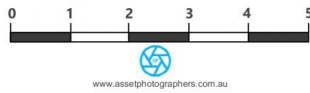
Dorothy Vincent
9751 9000



Chuck Lee
02 9751 9000

[For full version visit the website](https://www.nvre.com.au)

E212/2 LATHAM TERRACE, NEWINGTON



SECURE CAR-SPACE

Please note these measurements are approximate only. The plans are intended as a rough guide for illustrative purpose. It is not warranted or guaranteed to be correct nor it is part of the sale or rental contract.

